

Enabling The Source of Truth

For Model Based System Development

April 2020 David Ewing Jr.

A&D Challenges Today

Weapon system and C5I complexity is accelerating

Lack of a digital thread or twin

Inability to access information for innovation

Designing weapon systems to meet unique & evolving missions

Supporting new business models



84% of digital transformations fail. - Forbes, 2016



say their (Digital Transformation) efforts have made and sustained performance improvements. - McKinsey 2018

of digital transformation efforts stalled out completely. - Forrester, 2018

3%

report complete success at sustaining their (Digital Transformation) change. - McKinsey 2018

18%

of companies rate their use of digital technology as very effective. - Harvey-Nash-KPMG COI Survey, 2017



of those companies involved in digital transformation had achieved or exceeded the expectations - Bain, 2017

FRAGMENTED PROCESSES

Disconnected Overlapping Tribal Knowledge

Hidden Factories

INCOMPATIBLE TOOLS

Silos Increasing effort Hardcoded

Technical Debt



Digital Engineering Core Tenets



Model Based Enterprise Enterprise Configuration Management Platform Overlay,

Holistic, Tool Agnostic Approach

Authoritative Source of Truth

Platform Overlay: Connect PDM environments & Tool agnostic Open - data model & API



2

Technological Innovation

Holistic approach – all domains Tool agnostic approach Open – data model & API



Infrastructure Environments

Agile methodology Greenhouse, Cloud, Virtualization Open – data model & API

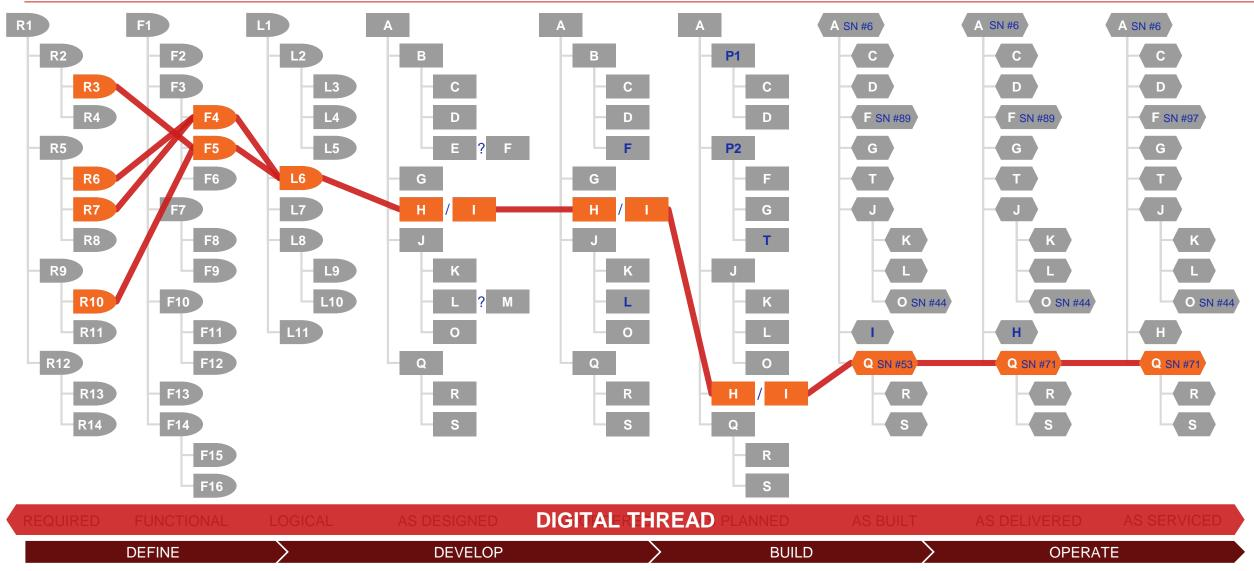


Transform Culture

KAIZEN 101 > BY THE PEOPLE Commander's Intent > Empower

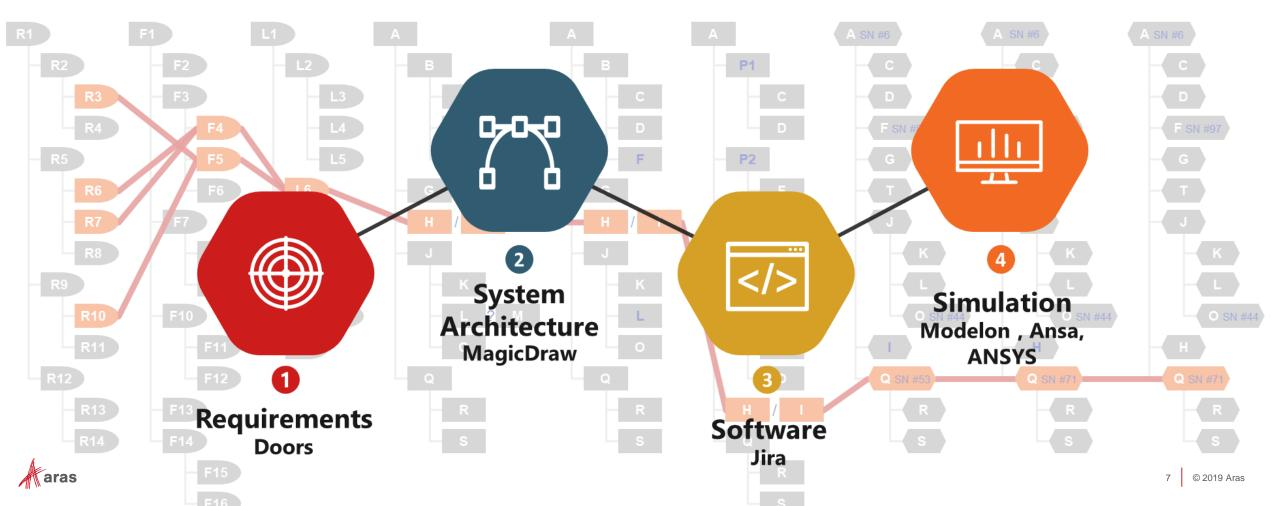


Full Lifecycle Digital Thread

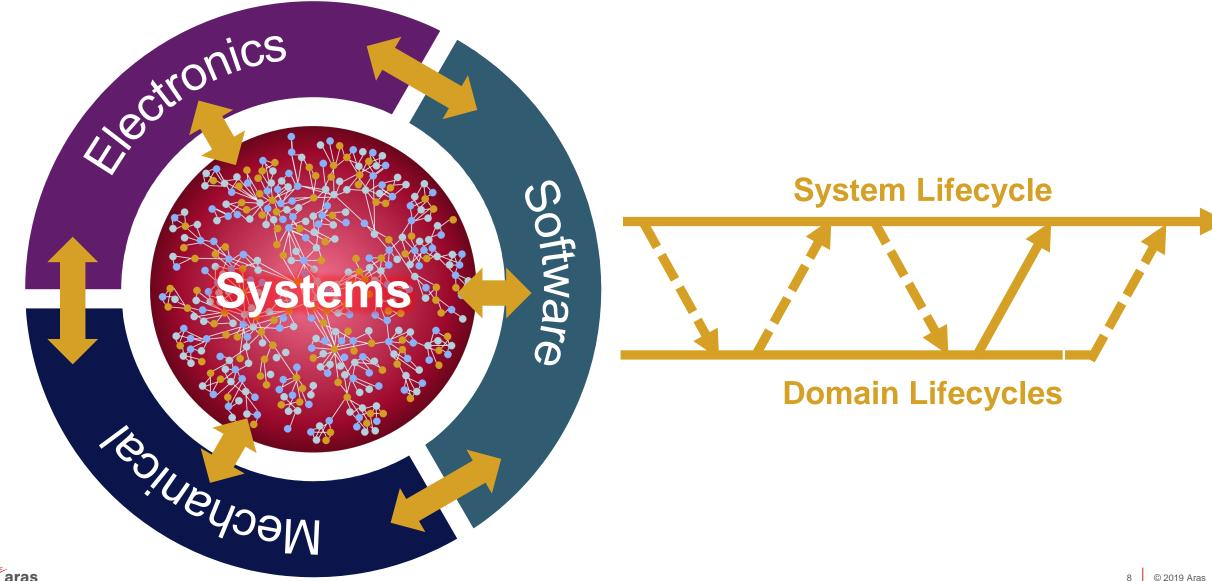


Integrated Product Development

- Rip & Replace | Platform overlay
- Enterprise Configuration Management



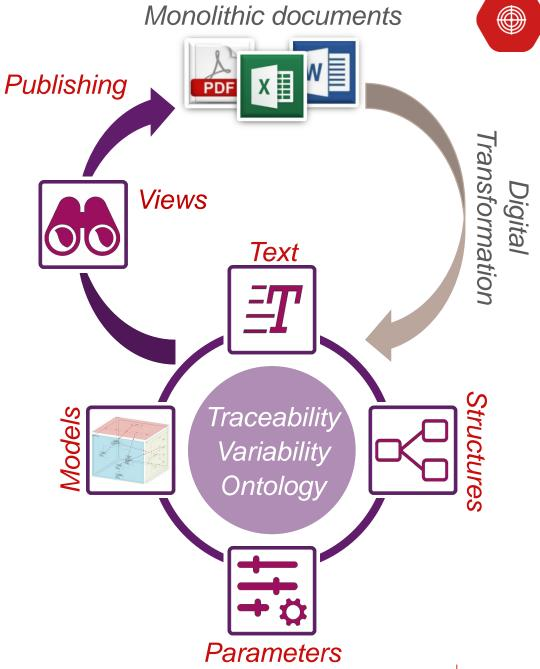
Interdisciplinary Collaboration – Systems Focus



© 2019 Aras

Requirements Engineering

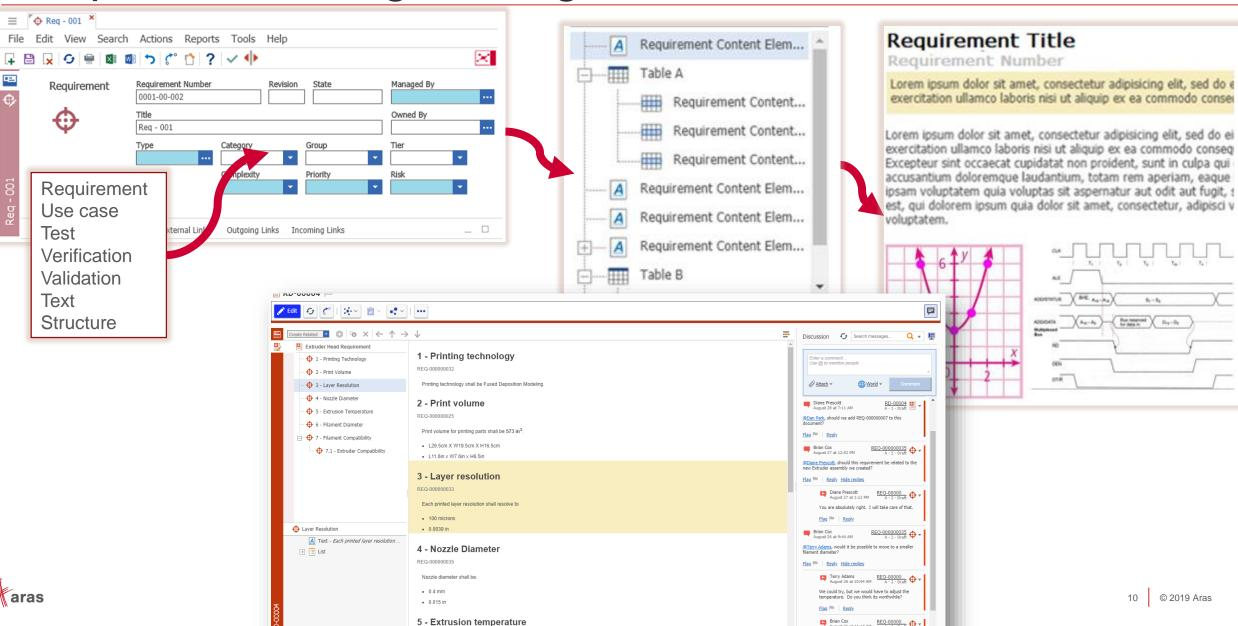
- Move beyond traditional methodology
 - Monolithic, disconnected documents
- Ontologies meaning & purpose
- Stand alone controlled & <u>reusable</u> items
- Structured, shareable, reusable content
 - Text, Equations, Graph, parameter
- Relatable RFLP, internal/external
- Requirements Documents allow grouping & reuse





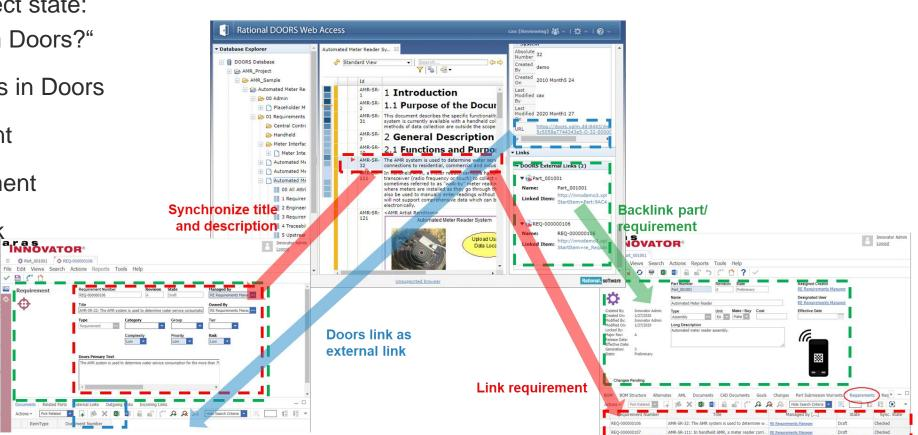


Requirements Engineering



DOORS Integration: Use Cases


- Select and link requirement to part or other item
- Create and update requirement in Innovator
- Create backlink in Doors to requirement/part
- Identify and visualize suspect state:
 "Has something changed in Doors?"
- Create/update requirements in Doors
- Revise part and requirement
- Navigate to Doors requirement
- Delete part/requirement link
- Display live Doors data





DOORS Integration

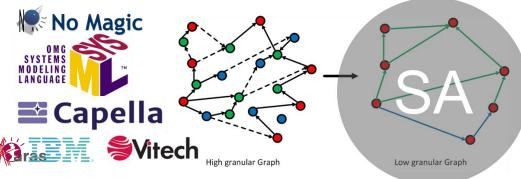
- Link DOORS requirement
- DOORS UI from Aras
- Aras Requirement in DOORS
- Multiple links
- Requirement change

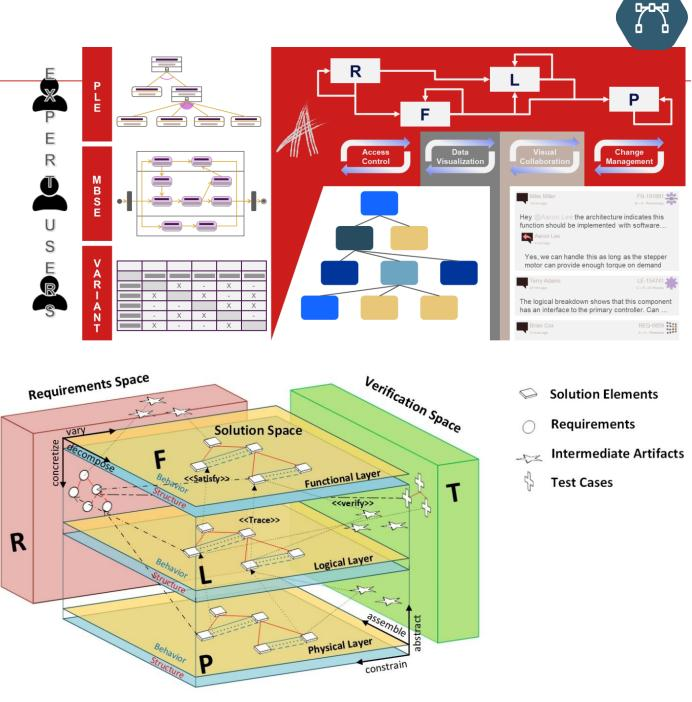




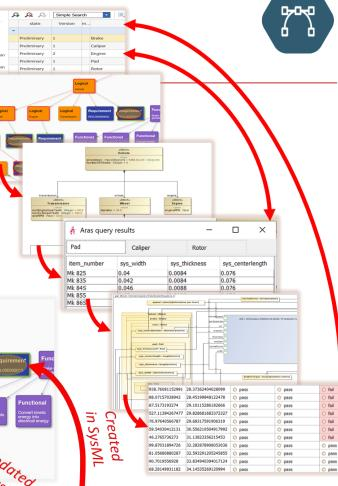
Systems Architecture

- Central System Architecture & Ontology
- Enterprise Configuration Management & traceability
- Model variants and PLE configurability as early as possible
- Enables cross-discipline collaboration with downstream/supplier specialists
- MBSE Integration
 - Model object abstraction granularity
 - Configuration control of abstraction and models
 - Dynamic data exchange





Properties	Simple Sea	rch 🔻			- I PARCAD	CAD0212 News State News Cad Owner 2
System Model	Name	Version	-1	-	<u>X</u> .	CADELLS
10	Vehicle Model LX 2			L	/	
reated By: Innovator Adr reated On: 5/19/2017	Function Name		Version	Status		Flagged as affec
Aodified By: Innovator Adi Aodified On: 5/25/2017 Locked By: Innovator Adi	r Brake		2	Preliminary		
Major Rev: A Release Date:	Brake with generator Charge battery		2	Preliminary Preliminary		Logical
Effective Date:	Convert kinetic energy into electrica	energy	1	Preliminary		Wheel
Generation: 2 State:	Decelerate wheels speed	Logic	al Name	e Version	state	Logical Tire PEC-000
	Engage friction brake Force brake pads to move inwards	Brake		2	Droliminan	
	Generate friction brake contacting b			2	Preliminary Preliminary	Logical Re Rotor Re
	Move piston inside master cilinder	Engine		1	Preliminary	3
	Push Brake Pedal	Pad		2	Preliminary	Are system
		Rotor		2	Preliminary	
		Tire		2	Preliminary	id = "14" Text = The vehicle veight g generator = "1"
		Transmi	ssion	1	Preliminary	generation = 1" id = "CODERTEADDAAEDF" (ge = Requirement tem_sunder: Song = RCD 000 require_dits" Song + RCD 000 require_dits" Song + RCD 000
		Vehicle		2	Preliminary	
y .		Wheel		2	Preliminary	generation = "1", d = "5 11120274422005/#40806/ yee = 1082C_00264422005/#40806/





MagicDraw Integration

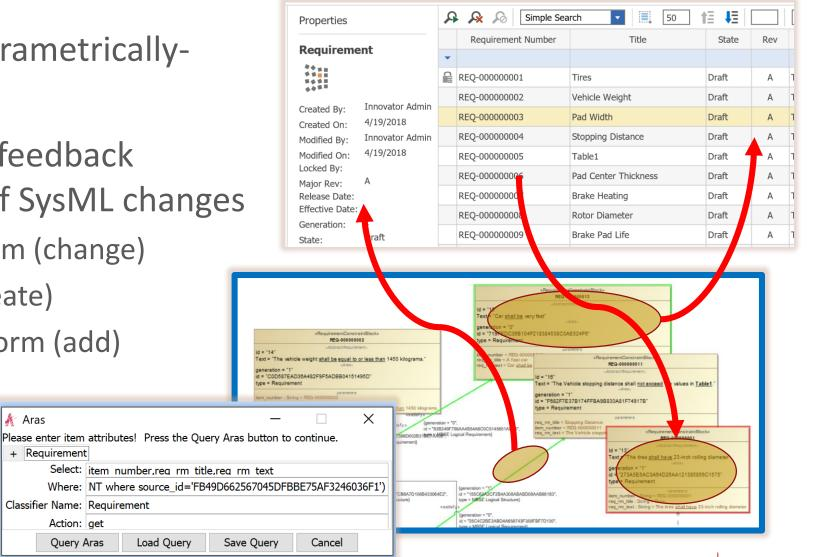
- SysML user manipulates parametricallydriven requirements at will
- Integration provides visual feedback regarding Platform status of SysML changes

👫 Aras

+ Requirement


Action: get Query Aras

- Red -> modified from Platform (change)
- Green -> not in Platform (create)
- No color -> query from Platform (add)



MagicDraw Integration





aras

16

Embedded Software

- Integrated Software and Hardware development and operation processes(DevOps)
- Support domain differences
- Tool agnostic approach

aras

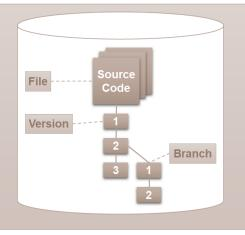
- Synchronize master with other systems for visibility and integrity
- Single, cross-discipline problem reporting and change process

JIRA Issue tracking, change management, agile planning

Git Software config

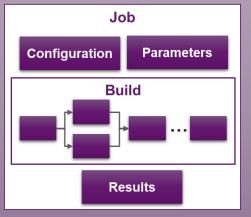
Software configuration management



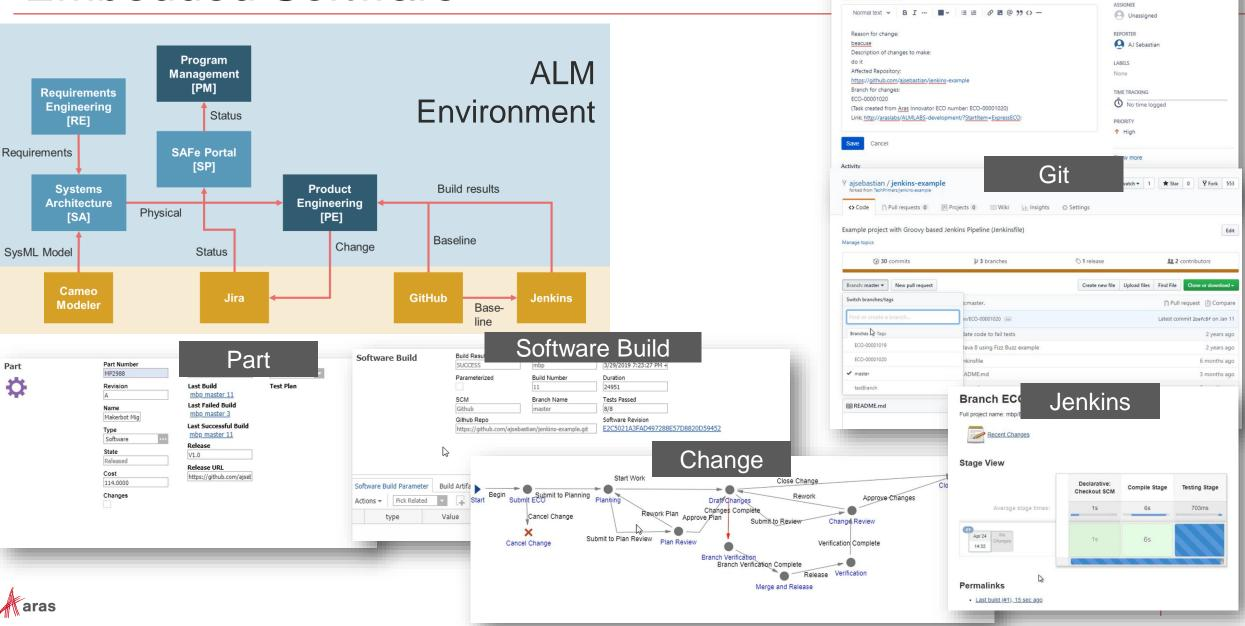


Jenkins Automated build – Creating software binaries

from source code



Embedded Software



Jira

ADP-359

@ @ @ ...

Changes to: MP2988 revision: A

</>

STATUS

Backlog ~

Jira & Git Integration: Aras ECO

CO Number Server Assigned	Title Bug Fix Change Reason beacuse			Change Desc do it	ription				
Priority ● 1 - High ③ 2 - Normal ③ 3 - Low	Change Coordinator Innovator Admin Release Date	Effective	Date	••				50	
Item Number	Name	Revision	State	Sequence	Quantity	Unit	Item Action	N	Workflow Activity Completion
<u>MP2988</u> <u>MP2988 Software</u>	Makerbot MightyBoard Sof Makerbot Software	A	Released Preliminary	10		EA	Revise	-	Workflow: ECO-00001020 Activity: Planning
_		-	-	Activity State Submit ECO Closs Planning Activ	ed Innovator Admin Inno	vator Admin S	Now Voted When Submit to Planning 4/24/2019 2:29 VOTE NOW	17 P	ence Required Description Complete Perform an impact analysis and ensure that each change action is set Image: Complete Image: Complete Set the effective date for the ECO Image: Complete Image: Complete Vote: Delegate to: Image: Complete Start Work Image: Complete Image: Complete



Jira & Git Integration

- Kanban ticket from Innovator ECO - Aras info on Card, Jira info on ECO
- New Git branch auto created
- Software engineer takes Jira task/ ticket
- Perform work (code)

res innovator - Google Chrome									
Not secure araslabs/ALMLAB		alt=2_11.0.0.7181-X	scripts/Innovator.a	ispx					
NNOVATOR	0						LOCAL TIME Wednesday, April 24, 2019	2:29	8 Logout
* MP2988 * 82 Express ECO									
Edit Views Search Activ		Help							
0		11 I I M							
Number Title ECO-00001020 Bug									
	nge Reason		Change Der	cription					
beau			do it						
In Work			le		le				
	nge Coordinator	Team							
😑 1 - mign		Software Team							
	ase Date	Effective Date	1111						
3 - Low									
	SignOffs Related Jira Lin	ks							
Workflow History Re Item: ECO-00001020 Started By: Innovator Admin Activity State Assignme	Express Started (d To Completed By	ECO Workflow Dn: 4/24/2019 2:28:59 PM How Voted	Current Stati Completed C When 4/24/019 2 29 17 DM						
Workflow History Re Item: ECO-00001020 Started By: Irreovator Admin	eport Express Started (d To Completed By Incovator Admin Unner Incovator Admin	ECO Workflow Dn: 4/24/2019 2:28:59 PM How Voted Submit to Planning	Completed C	n:					
Workflow History Re Item: EC0.0001020 Stated By: Innovator Admin Activity State Assignre Submit ECO Clease Innovator Planning Clease Provide	eport Express Started (d To Completed By Incovator Admin Unner Incovator Admin	ECO Workflow n: 4/24/2019 2 28:59 PM How Voted Submit to Planning Statr Work	Completed 0 When 4/24/2019 2:29:17 PM	n:					
Workflow History Re Item: EC0-0001620 Stated By: Innovator Admin Activity State Assignre Submit EC0 Closed Innovator Planning Closed Provided	eport Express Started (d To Completed By Incovator Admin Unner Incovator Admin	ECO Workflow n: 4/24/2019 2 28:59 PM How Voted Submit to Planning Statr Work	Completed 0 When 4/24/2019 2:29:17 PM	n:					
Workflow History Re Item: EC0.0001020 Stated By: Innovator Admin Activity State Assignre Submit ECO Clease Innovator Planning Clease Provide	eport Express Started (d To Completed By Incovator Admin Unner Incovator Admin	ECO Workflow n: 4/24/2019 2 28:59 PM How Voted Submit to Planning Statr Work	Completed 0 When 4/24/2019 2:29:17 PM	n:					
Workflow History Re Item: EC0-0001620 Stated By: Innovator Admin Activity State Assignre Submit EC0 Closed Innovator Planning Closed Provided	eport Express Started (d To Completed By Incovator Admin Unner Incovator Admin	ECO Workflow n: 4/24/2019 2 28:59 PM How Voted Submit to Planning Statr Work	Completed 0 When 4/24/2019 2:29:17 PM	n:					
Workflow History Re Item: EC0-0001620 Starfed By: Innovator Admin Activity State Assigne Submit EC0 Clease Innovator Panning Clease Provided	eport Express Started (d To Completed By Incovator Admin Unner Incovator Admin	ECO Workflow n: 4/24/2019 2 28:59 PM How Voted Submit to Planning Statr Work	Completed 0 When 4/24/2019 2:29:17 PM	n:					
Workflow History Re Item: EC0-0001620 Starfed By: Innovator Admin Activity State Assigne Submit EC0 Clease Innovator Panning Clease Provided	eport Express Started (d To Completed By Incovator Admin Unner Incovator Admin	ECO Workflow n: 4/24/2019 2 28:59 PM How Voted Submit to Planning Statr Work	Completed 0 When 4/24/2019 2:29:17 PM	n:					
Workflow History Re Item: EC0-0001620 Starfed By: Innovator Admin Activity State Assigne Submit EC0 Clease Innovator Panning Clease Provided	eport Express Started (d To Completed By Incovator Admin Unner Incovator Admin	ECO Workflow n: 4/24/2019 2 28:59 PM How Voted Submit to Planning Statr Work	Completed 0 When 4/24/2019 2:29:17 PM	n:					
Workflow History Re Item: EC0-00011020 Stanted By: Innovator Admin Activity State Assigne Submit EC0 Clease Innovator Itenning Clease Provide	eport Express Started (d To Completed By Incovator Admin Unner Incovator Admin	ECO Workflow n: 4/24/2019 2 28:59 PM How Voted Submit to Planning Statr Work	Completed 0 When 4/24/2019 2:29:17 PM	n:					
Workflow History Re Item: EC0-0001620 Starfed By: Innovator Admin Activity State Assigne Submit EC0 Clease Innovator Panning Clease Provided	eport Express Started (d To Completed By Incovator Admin Unner Incovator Admin	ECO Workflow n: 4/24/2019 2 28:59 PM How Voted Submit to Planning Statr Work	Completed 0 When 4/24/2019 2:29:17 PM	n:					
Workflow History Re Item: EC0-0001620 Stated By: Innovator Admin Activity State Assignre Submit EC0 Closed Innovator Planning Closed Provided	eport Express Started (d To Completed By Incovator Admin Unner Incovator Admin	ECO Workflow n: 4/24/2019 2 28:59 PM How Voted Submit to Planning Statr Work	Completed 0 When 4/24/2019 2:29:17 PM	n:					
Workflow History Re Item: EC0.0001020 Stated By: Innovator Admin Activity State Assignre Submit ECO Clease Innovator Planning Clease Provide	eport Express Started (d To Completed By Incovator Admin Unner Incovator Admin	ECO Workflow n: 4/24/2019 2 28:59 PM How Voted Submit to Planning Statr Work	Completed 0 When 4/24/2019 2:29:17 PM	n:					
Workflow History Re Item: EC0.0001020 Stated By: Innovator Admin Activity State Assignre Submit ECO Clease Innovator Planning Clease Provide	eport Express Started (d To Completed By Incovator Admin Unner Incovator Admin	ECO Workflow n: 4/24/2019 2 28.59 PM How Voted Submit to Planning Statr Work	Completed 0 When 4/24/2019 2:29:17 PM	n:					
Workflow History Re Workflow History Re Bando By Innovator Admin Activity Submit ECO Cleand Innovator Draft Changes Active System	eport Express Started (d To Completed By Incovator Admin Unner Incovator Admin	ECO Workflow n: 4/24/2019 2 28.59 PM How Voted Submit to Planning Statr Work	Completed 0 When 4/24/2019 2:29:17 PM	n:					
Workflow History Re Item: ECX-00091020 Started By: Innovator Admin Activity State Aresigne Submit ECO Closed Innovator Planning Closed Innovator	eport Express Started (d To Completed By Incovator Admin Unner Incovator Admin	ECO Workflow n: 4/24/2019 2 28.59 PM How Voted Submit to Planning Statr Work	Completed 0 When 4/24/2019 2:29:17 PM	n:					



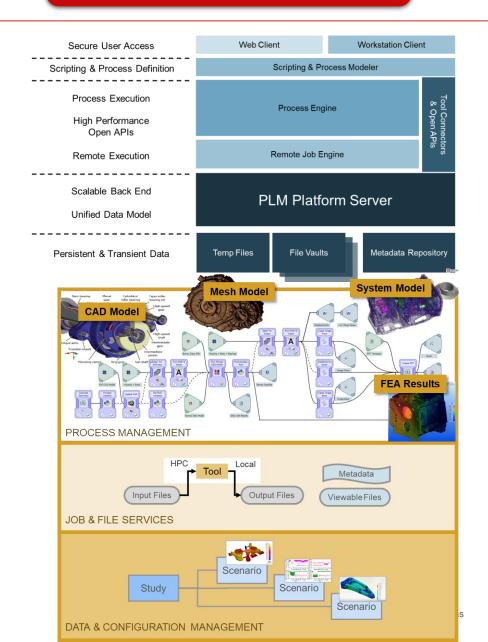
</>

Simulation Data Management

- Manage simulation in the digital thread: Connect processes and results to configurations and requirements for traceability
- Improve visibility: More teams can access simulation processes and results in context with their work
- Leverage existing tools while supporting reuse: Simulation experts use their preferred tools and best practices
- Accelerate innovation: Drive new value as more lifecycle teams can access repeatable, multi-physics simulations

Full video online: https://youtu.be/SaY2NdJrjJ4

<u>____</u>





Simulation: Drive From Requirements

Requirements Document	✓ Edit ✓ C ^o → ✓ I →
Requirements Document Number Revision State Managed by RD-00002 A Draft World Owned by Title Owned by TC Curb Collision Requirements Owned by Description Image: Category Group Tite Image: Category Group	Requirement Requirement
Content Documents Related Parts External Links Outgoing Links Incoming Links Requirements	Complexity Priority Risk Low Cow Cow Cow Cow Cow Cow Cow Cow Cow C
Chapter + Requirement Number Title State 1 REQ-00000001 Max Force - r0CL1_left in collision with 200mm curb Draft 2 REQ-00000002 Max Force - r0CL2_left in collision with 200mm curb Draft 3 REQ-00000003 Max Stress- Left Front LCA in collision with 200mm c Draft	 ∧ Documents Related Parts External Links Outgoing Links Incoming Links Condition Expression ♦ Condition Expressions ∨ ☆ ★ Q 3 Hidden ∨ ⊙ ∨ , ∨
	Order Conditional O Parameter [] Logical Opera <=



Simulation: Modelica Integration

m

m

m

m

m

m

m

m

m

m

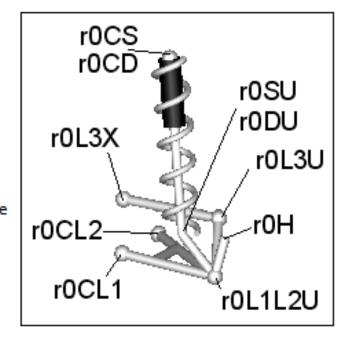
m

m

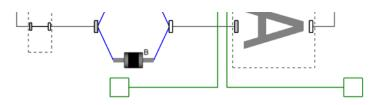
Hard points

r0A r0H Image: Im	r0H	{0.0,0.7,0.0}	II F
r0CL1 {-0.008,0.375,-0.051} r0CL2 {-0.318,0.354,-0.035} r0CS {0.025,0.541,0.4} r0CD r0CS r0SU {0,0.579,0.042} r0DU r0SU r0DU r0SU r0L1L2U {0.015,0.675,-0.072} r0L3X r0X	r0A	rOH	•
r0CL2 {-0.318,0.354,-0.035} *** * r0CS {0.025,0.541,0.4} *** * r0CD r0CS *** * r0SU {0,0.579,0.042} *** * r0DU r0SU *** * r0L1L2U {0.015,0.675,-0.072} *** * r0L3X r0X *** *	r0X	steering.r0R_1	II •
r0CS {0.025,0.541,0.4} r0CD r0CS r0SU {0,0.579,0.042} r0DU r0SU r0L1L2U {0.015,0.675,-0.072} r0L3X r0X ·	r0CL1	{-0.008,0.375,-0.051}	II ·
r0CD r0CS III ► r0SU {0,0.579,0.042} III ► r0DU r0SU III ► r0L1L2U {0.015,0.675,-0.072} III ► r0L3X r0X III ►	r0CL2	{-0.318,0.354,-0.035}	II •
r0SU {0,0.579,0.042} r0DU r0SU r0L1L2U {0.015,0.675,-0.072} r0L3X r0X	r0CS	{0.025,0.541,0.4}	II •
r0DU r0SU II + r0L1L2U {0.015,0.675,-0.072} II + r0L3X r0X II +	r0CD	r0CS	
r0L1L2U {0.015,0.675,-0.072} III + r0L3X r0X III +	r0SU	{0,0.579,0.042}	
r0L3X r0X	r0DU	r0SU	
	r0L1L2U	{0.015,0.675,-0.072}	
	r0L3X	r0X	
r0L3U {-0.128,0.643,0.073}	r0L3U	{-0.128,0.643,0.073}	

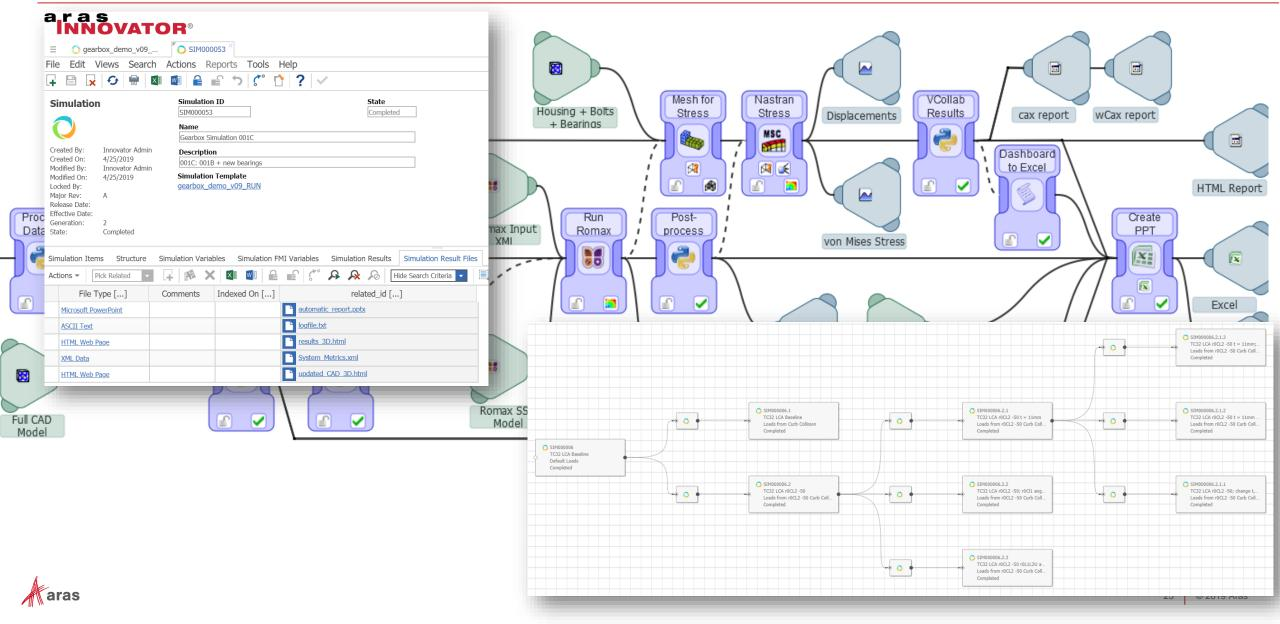
Position of hub center, resolved in vehicle frame Position of origin of stabilizerFrame, resolved in vehicleFrame Position of origin of steerLinkFrame, resolved in vehicleFrame Position of front link mount in chassis, resolved in vehicleFrame Position of rear link mount in chassis, resolved in vehicleFrame Position of spring mount in chassis, resolved in vehicleFrame Position of strut/damper mount in chassis, resolved in vehicleFrame Position of strut/damper mount in chassis, resolved in vehicleFrame Position of spring mount in upright, resolved in vehicleFrame Position of damper mount in upright, resolved in vehicleFrame Position of damper mount in upright, resolved in vehicleFrame Position of upright-strut joint, resolved in vehicleFrame Position of steer link inner joint, resolved in vehicleFrame Position of steer link inner joint, resolved in vehicleFrame







Simulation: Manage Simulation Process



Simulation: Integrated Demo



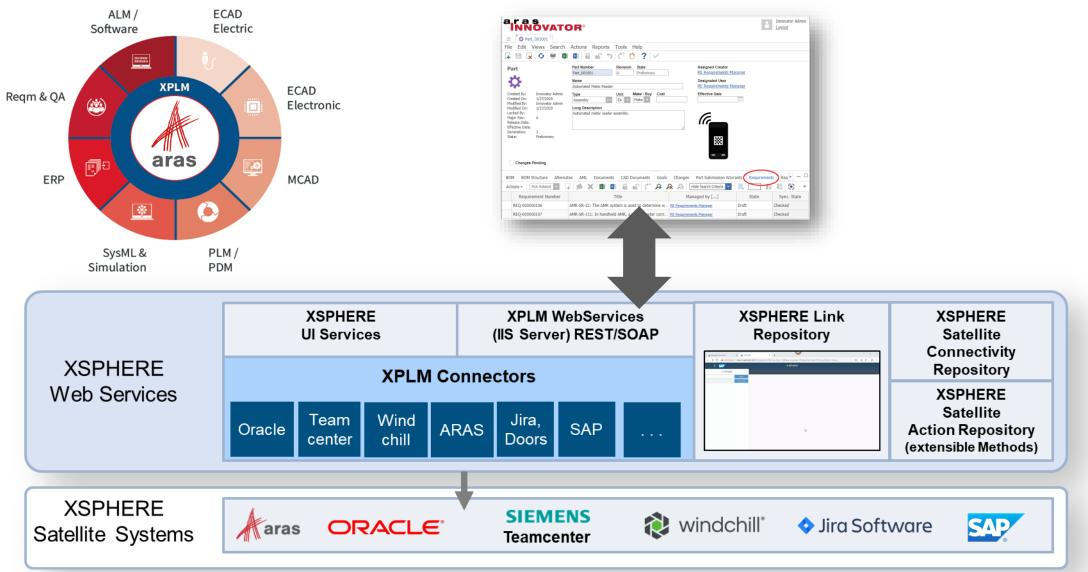




Simulation Studies Correlate Testing

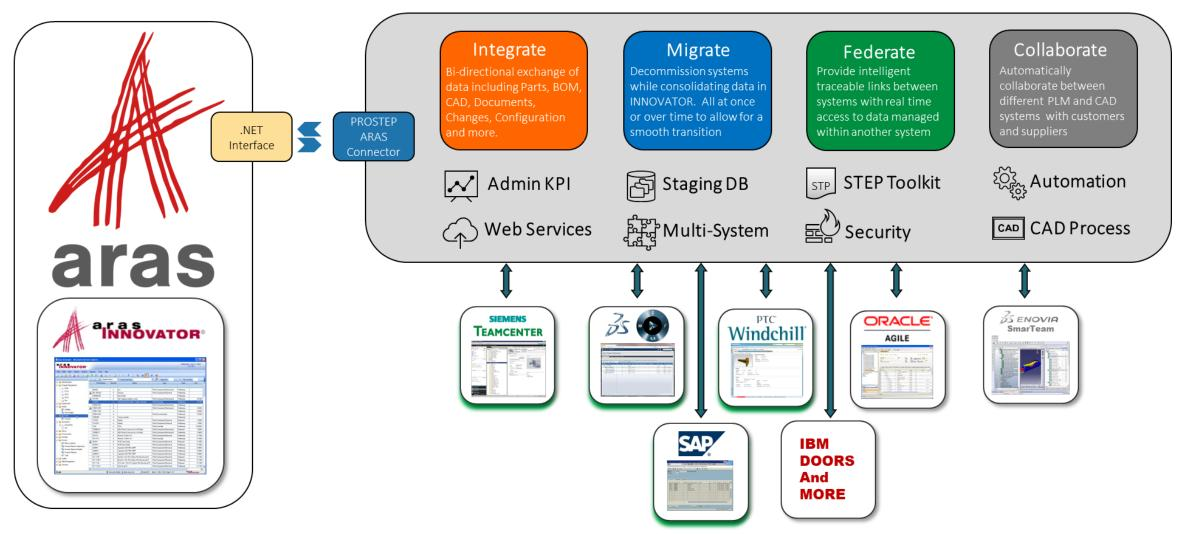
 STUDY000001 □ ✓ Edit					
Study Study Study Study Study Display Created By: Innovator Admin 10/5/2019 Modified By: Innovator Admin 10/6/2019 Locked By: Innovator Admin 10/6/2019 Motion Days A		Design TC32_Vehicle_Des Environment TC32_Vehicle_Env Simulation Instruction TC32_Vehicle_SimInstr Requirement TC32_Requirements	Design Name TC32 Full Vehicle Model Environment Name TC32 Full Vehicle Envirc Instruction Name TC32 Full Vehicle Simule Requirement Name TC32 Requirements		
 ∧ Simulation ◇ Simulations ∨ ☆ ⊕ ※ Q	Description Simula	ation Template [] state e_Simulation_FMI_Project_Run3 Completed	Use template		
SIM000006 TC32 LCA Baseline	Default Loads Ica.02.	Ovtput Stress Von Mises Stress L/M1-5C 1 226.015 237.36 237.36 217.376 - 178.017 - 198.037 - 198.437 - 19.648 - 118.648 - 118.648	= 276.9154		
		75,115 59,359 19,780 0,000			
aras				E54443 193.358	28 © 2019 Ara

Aras | XPLM Integrations



Aras | Prostep Integrations





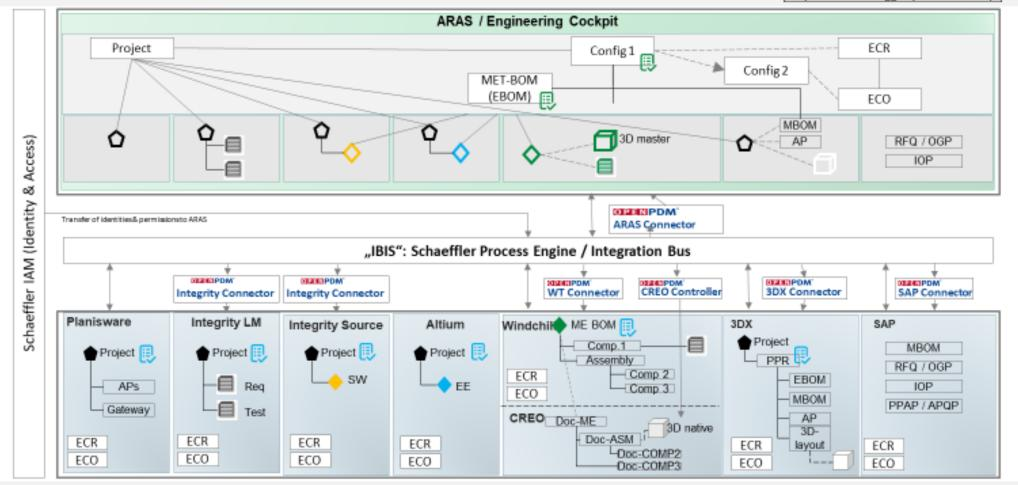
Aras | Prostep Integrations

Interaction between the PLM systems and ARAS Innovator (data view)

Middelware Architecture IBIS with OpenPDM Connectors

-PROSTEP

Caption: →Trigger (not data flow)



ara

33



Thank You

David Ewing Jr. | <u>dewing@aras.com</u> | 978.806.9504 Detailed demos/examples call or email